GE Healthcare



Vivid S6

Cardiovascular ultrasound system



Taking care of **EVERYONE**.





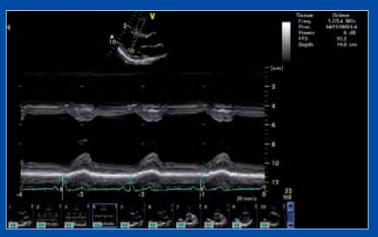


Premium cardiac performance. Excellent image quality with the M4S-RS matrix array transducer. Plus, accurate information and detailed analysis reporting. All the vital signs of a great cardiovascular system.

Additional features

The Vivid S6 offers ultra-high frame rates, dual focus, Speckle Reduction Imaging and Coded Phased Inversion Harmonics — all to simplify image acquisition and greatly enhance image quality.

Parametric imaging and its Quantitative Analysis allow in-depth echocardiographic analysis. Automated tools are there to support you.



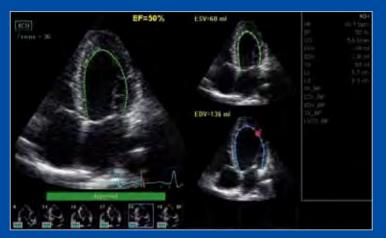
Anatomical M-Mode

The Anatomical M-Mode option allows correct measurements in non-standard planes.



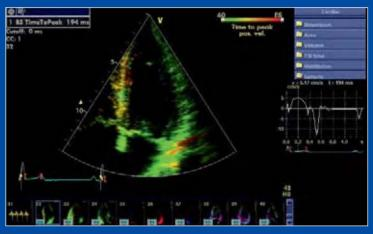
CTC

Continuous Tissue Optimization continuously adjusts gain to achieve a uniform brightness across the entire 2D image



AutoEF

Assists in measuring the most commonly used parameter to describe the LV function.



TSI

Advanced Tissue Synchronization Imaging (TSI) quantifies LV synchronicity information. Time-to-peak data is visualized in a simple to read, red-yellow-green functional image.



Automated Function Imaging (AFI)

Supports the LV analysis by visualizing the longitudinal wall shortening and lengthening.



LVO Contrast*

Get enhanced visualization of the LV border which is important to assist in diagnosing abnormalities — plus wall-motion analysis and ejection fraction calculations.

Wait. There's MOIC.

The Vivid S6 adds a broad range of shared-service capabilities to its impressive imaging portfolio—including vascular, abdominal, pediatric/fetal, OB and OR applications.

- Additional applications, such as Wide Aperture, Virtual Convex and LOGIQView options, help stretch your ultrasound benefits even further.
- Multiple-angle compound imaging enhances border definition, reduces acoustic artifacts and improves contrast resolution.
- Usability is extended with our OB package, and pediatric/ fetal applications.
- Blood Flow Imaging (BFI) supports a better understanding and delineation of directional blood flow in vessels.
- IMT measuring technology reduces the time taken to perform the carotid artery's intima-media thickness measurements.









Bring your patients into



Intelligent design and easy-to-use features allow you to concentrate more on the patient and less on the system.

Excellent image quality, accurate information and detailed analysis reporting assist taking workflow, productivity and patient care to the next level.


Smart Depth

By adding Smart Depth in 2D and color mode, the Vivid S6 automatically changes the frequency, focus position and transmit pattern as the user changes depth. This delivers the highest resolution at shallow depths and optimal penetration at greater depths. Vital for scanning children, it helps operators save time and increase standardization among users.

Advanced features come standard

Your image quality remains protected with our raw-data storage. EchoPAC* allows instant access to ultrasound raw data provided by the Vivid S6 for comprehensive review, analysis and post-processing capabilities. Through enhanced connectivity and media support, data is shared more smoothly within networks. The "Flex" key, next to the trackball on the keyboard, can be assigned to assume the function of more distant keys, for minimal effort, increased speed, and ease of use. The large 17" high contrast wide-angle display adjusts automatically to the ambient light, preserving optimal image quality presentation under varying conditions. An Uninterruptible Power Supply and multiple probe options add to the Vivid S6's usability.





At your convenience.

Fits in tight spaces with the performance you'd expect from a larger console. Vivid S6 puts you in a very comfortable position.

The ergonomic design of the Vivid S6 can reduce fatigue and discomfort, and promote efficiency and well-being while performing mobile studies. Our "Flex-Fit" mechanism (up and in, down and out) enables continuous pivoting height adjustment of the control panel, while keeping optimal distance from the user and adjusting the legroom for standing or sitting positions. And the horizontally swiveling keyboard is within easy reach for quick operation.

The low weight and size, and the fold down mechanism of the display, allow easy movement. With its greater mobility and innovative design, the Vivid S6 facilitates improved health for both patients and staff. That's a nice place to be in.



©2011 General Electric Company - All rights reserved.

General Electric Company reserves the right to make changes in specifications and features shown herein, or discontinue the product described at any time without notice or obligation.

GE and GE Monogram are trademarks of General Electric Company.

* Vivid and EchoPAC are trademarks of GE Medical Systems Ultrasound & Primary Care Diagnostics, LLC.

GE Medical Systems Ultrasound & Primary Care Diagnostics, LLC, a General Electric company, doing business as GE Healthcare.

About GE Healthcare

GE Healthcare provides transformational medical technologies and services that are shaping a new age of patient care. Our broad expertise in medical imaging and information technologies, medical diagnostics, patient monitoring systems, drug discovery, biopharmaceutical manufacturing technologies, performance improvement and performance solutions services helps our customers to deliver better care to more people around the world at a lower cost. In addition, we partner with healthcare leaders, striving to leverage the global policy change necessary to implement a successful shift to sustainable healthcare systems.

Our "healthymagination" vision for the future invites the world to join us on our journey as we continuously develop innovations focused on reducing costs, increasing access, and improving quality around the world. Headquartered in the United Kingdom, GE Healthcare is a unit of General Electric Company (NYSE: GE). Worldwide, GE Healthcare employees are committed to serving healthcare professionals and their patients in more than 100 countries. For more information about GE Healthcare, visit our website at www.gehealthcare.com

GE Healthcare 9900 Innovation Drive Wauwatosa, WI 53226 U.S.A.

www.gehealthcare.com

